## The State of Secure **Access in Europe**

In the past 12 months, security and IT leaders in Europe have experienced a number of security threats. To combat these growing challenges, they're prioritizing a number of secure access initiatives, and are planning to align them against a Zero Trust protocol. But among different industries—namely software, financial services, and manufacturing—those priorities differ. Ivanti and Pulse surveyed 275 IT and security leaders in Europe to uncover their

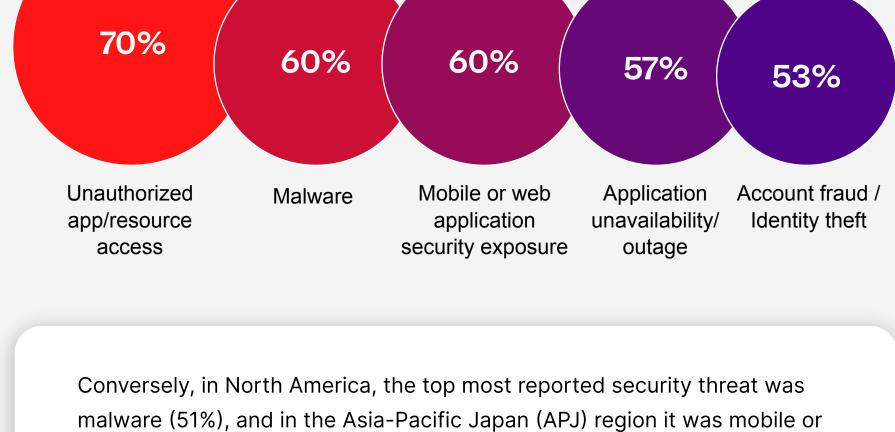
secure access priorities for the next 12 months, and discover how they'll be used to reduce the frequency of security challenges.

## Over the last year, over half of companies in Europe have suffered a security attack. Most commonly, IT and security leaders' organizations have been impacted by unauthorized app and resource access (70%), malware (60%), and mobile or web

combat security threats

Companies need to define access policies to

application security exposures (60%). Which 5 of the following security threats have most impacted your organization in the past 12 months?



leaders say it is most important for their organization to define and enforce user and device access policies. However, the top 3 most vital initiatives are also the 3 hardest to implement. Which of the following security Which 5 of the following security capabilities are most important capabilities are most challenging

To reduce the impact of these mounting security threats, 67% of IT and security

67% 59%

for your organization to execute

in order to mitigate access

security threats?

web application security exposure (79%).

Define and enforce user and 69% device access policies **Enforce BYOD and** 54% guest access policy

for your organization to execute

in order to mitigate access

security threats/risks?



## 60% Moderately

99% of IT and security practitioners in Europe say their security practices will become

In the next 12 months, to what extent will your

organization's existing security controls

become more aligned with Zero Trust?

prioritizing Zero Trust and securing hybrid IT

more aligned with a Zero Trust strategy over the next 12 months.

1%

64%

Enable access

across hybrid IT

environments

consistency

control

63%

Augment app

delivery and

protection (e.g.

workload

**Software** 

63%

adoption rate than anywhere else in the world.

Europe

services by more than 25% in the next year.

4%

Unlikely

0% Highly unlikely

36%

UK

28%

France

**VP** 

13%

C-Suite

6%

Title

Director

77%

Manager

34% Slightly

5%

Significantly

Not at all 0% Completely North America is prioritizing Zero Trust alignment more than Europe. In the Western world, 21% of IT and security leaders say they'll become significantly or completely aligned with Zero Trust tenets within the next year. IT and security leaders say their organizations are prioritizing access security initiatives to enable access control consistency across hybrid environments (64%) and augment app workload delivery and protection (63%) over the next 12 months. Over the next 12 months, which access security initiatives are of highest priority for your organization?

microservices) prior to access Top security initiative priorities by industry:

**Financial services** 

71%

**Improve** 

endpoint

security,

remediation

60%

58%

Enhance IoT

isolation and

access control

device

discovery,

57%

Improve identity

orchestration

management (IAM)

access

Manufacturing

64%



How many security services has your

company transitioned to cloud delivery

from traditional on-premises security tools?

North America

45%

**APJ** 

64%

70%

36%

10,001+

employees

5,001-10,000 employees

**DACH** 

(Austria, Germany,

and Switzerland)

Company size

66%

16%

18%

46%

## 20% 5% 3% <25% 26-50% >50%

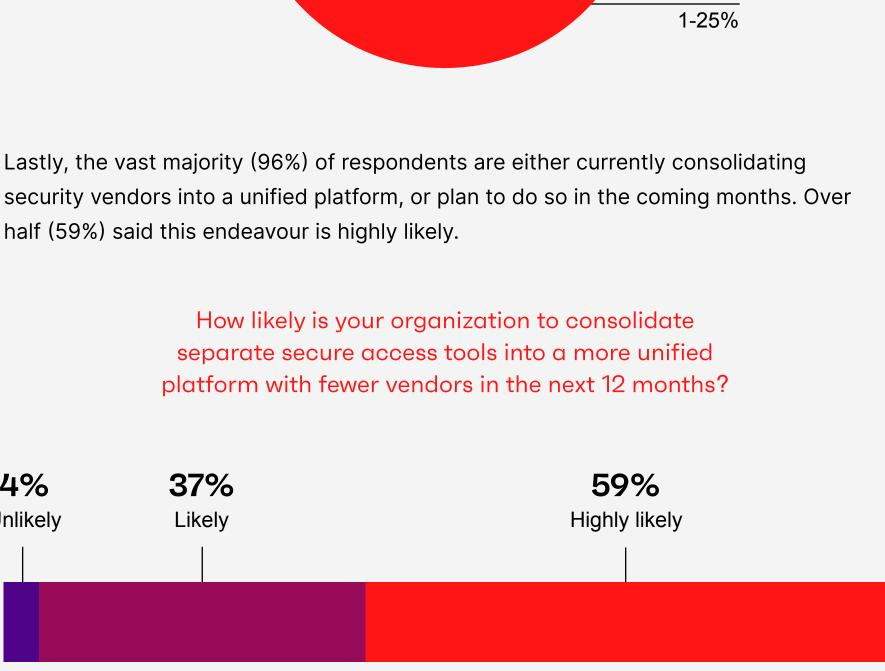
And 30% expect their companies to increase their spend on cloud-delivered security

In the next 18 months, to what extent do you

expect your company to increase investment

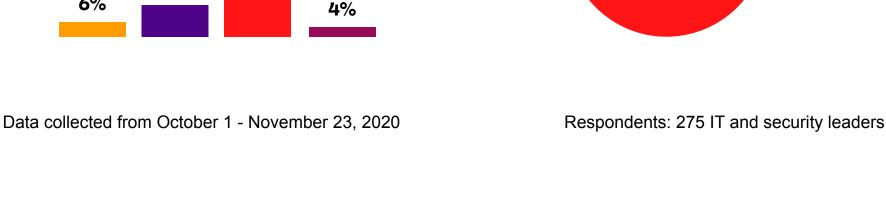
in cloud-delivered security services?

2% 51-75% 0% 0% 28% 26-50%



Respondent Breakdown

Region



Insights powered by PULSE

1,001-5,000

employees